

# SUSTAINABLE FISHERIES MANAGEMENT PROJECT (SFMP)

Performance Evaluation Survey–
(Ahotor oven)



**JUNE 2017** 





This publication is available electronically in the following locations:

The Coastal Resources Center

http://www.crc.uri.edu/projects\_page/ghanasfmp/

Ghanalinks.org

https://ghanalinks.org/elibrary search term: SFMP

USAID Development Clearing House

https://dec.usaid.gov/dec/content/search.aspx search term: Ghana SFMP

For more information on the Ghana Sustainable Fisheries Management Project, contact:

USAID/Ghana Sustainable Fisheries Management Project Coastal Resources Center Graduate School of Oceanography University of Rhode Island 220 South Ferry Rd.

Narragansett, RI 02882 USA

Tel: 401-874-6224 Fax: 401-874-6920 Email: info@crc.uri.edu

Citation: Avega, B., Tibu, G. A. (2017). Performance Evaluation Survey-Ahotor oven. The

USAID/Ghana Sustainable Fisheries Management Project (SFMP). Narragansett, RI: Coastal Resources Center, Graduate School of Oceanography, University of

Rhode Island and Netherlands Development Organisation. GH2014 ACT099 SNV 35 pp.

#### **Authority/Disclaimer:**

Prepared for USAID/Ghana under Cooperative Agreement (AID-641-A-15-00001), awarded on October 22, 2014 to the University of Rhode Island, and entitled the USAID/Ghana Sustainable Fisheries Management Project (SFMP).

This document is made possible by the support of the American People through the United States Agency for International Development (USAID). The views expressed and opinions contained in this report are those of the SFMP team and are not intended as statements of policy of either USAID or the cooperating organizations. As such, the contents of this report are the sole responsibility of the SFMP team and do not necessarily reflect the views of USAID or the United States Government.

**Cover photo**: Survey team interviewing a processor at Axim (Credit: SNV)

#### **Detailed Partner Contact Information:**

#### USAID/Ghana Sustainable Fisheries Management Project (SFMP) 10 Obodai St., Mempeasem, East Legon, Accra, Ghana

Telephone: +233 0302 542497 Fax: +233 0302 542498

Maurice Knight Chief of Party <u>maurice@crc.uri.edu</u>

Kofi Agbogah Senior Fisheries Advisor <u>kagbogah@henmpoano.org</u>

Nii Odenkey Abbey Communications Officer <a href="mii.sfmp@crcuri.org">nii.sfmp@crcuri.org</a>

Bakari Nyari Monitoring and Evaluation Specialist hardinyari.sfmp@crcuri.org

Brian Crawford Project Manager, CRC brian@crc.uri.edu

Ellis Ekekpi USAID AOR (acting) eekekpi@usaid.gov

Kofi.Agbogah

kagbogah@henmpoano.org

Stephen Kankam Thomas Buck

<u>skankam@henmpoano.org</u> <u>tom@ssg-advisors.com</u>

Hen Mpoano SSG Advisors
38 J. Cross Cole St. Windy Ridge 182 Main Street
Takoradi, Ghana Burlington, VT 05401

233 312 020 701 (802) 735-1162

Andre de Jager Victoria C. Koomson adejager@snvworld.org cewefia@gmail.com

SNV Netherlands Development Organisation CEWEFIA

#161, 10 Maseru Road, B342 Bronyibima Estate

E. Legon, Accra, Ghana Elmina, Ghana 233 30 701 2440 233 024 427 8377

Donkris Mevuta Lydia Sasu

Kyei Yamoah daawomen@daawomen.org

info@fonghana.org DAA

Friends of the Nation Darkuman Junction, Kaneshie Odokor

Parks and Gardens Highway
Adiembra-Sekondi, Ghana Accra, Ghana
233 312 046 180 233 302 315894

For additional information on partner activities:

CRC/URI: <a href="http://www.crc.uri.edu">http://www.crc.uri.edu</a>
CEWEFIA: <a href="http://cewefia.weebly.com/">http://cewefia.weebly.com/</a>

DAA: http://womenthrive.org/development-action-association-daa

Friends of the Nation: <a href="http://www.fonghana.org">http://www.fonghana.org</a>
Hen Mpoano: <a href="http://www.henmpoano.org">http://www.henmpoano.org</a>

SNV: <a href="http://www.snvworld.org/en/countries/ghana">http://www.snvworld.org/en/countries/ghana</a>

SSG Advisors: http://ssg-advisors.com/

#### **ACRONYMS**

AOR Agreement Officer's Representative DAA Development Action Association DQF Daasgift Quality Foundation

CEWEFIA Central and Western Fish Traders Association SFMP Sustainable Fisheries Management Project SNV Netherlands Development Organization

USAID United States agency for International Development

## **TABLE OF CONTENTS**

## **CONTENTS**

ACRONYMS	ii
TABLE OF CONTENTS	iii
LIST OF FIGURES	iv
LIST OF TABLES	iv
ACKNOWLEDGEMENTS	V
EXECUTIVE SUMMARY	1
1.0 BACKGROUND	2
1.1 Objectives	3
1.2 Brief	3
2.0 METHODOLOGY	3
2.1 Limitations	3
3.0 RESULTS AND DISCUSSION	4
3.1 Oven Use	4
3.1.1 Understanding the target group	4
3.1.2 Stove type and uses	5
3.2 Resource Efficiency	9
3.3 Beneficiary Satisfaction	10
3.4 Financing	12
3.5 Satisfactory Construction Process	13
4.0 GENERAL OBSERVATIONS ON OVEN QUALITY BY SURVEY TEAM	14
4.1 General Observation on Entire Evaluation Process by Survey Team	15
4.1.1 Advantages of Ahotor oven as expressed by Respondents	15
4.1.2 Issues	15
5.0 DATABASE OF AHOTOR OVENS CONSTRUCTED TILL DATE	16
6.0 CONCLUSION	19
7.0 RECOMMENDATIONS	19
REFERENCES	19
APPENDIX A: PHOTO GALLERY FOR STOVE EVALUATION	20
APPENDIX B: EVALUATION TOOL	21
Section A: Stove Usage	21
Section B: Beneficiary Satisfaction	23
Section C: Resource Efficiency	24
Section D: Financing	26
Section E: Satisfactory Construction Process	27

General Observation On Stove Quality (Tick Yes √/No X)	27
Personal Observation	28
LIST OF FIGURES	
Figure 1 Ages of Respondents	4
Figure 2 Age ranges and percentage of dependents	5
Figure 3 Percentages of the various types of ovens owned by the respondents	
Figure 4 How oven was obtained by the beneficiaries	6
Figure 5 Percentage of the period of use of the Ahotor oven.	7
Figure 6 Frequency of Ahotor oven usage per week.	7
Figure 7 Duration of Chorkor oven usage by respondents	8
Figure 8 Respondents still using or not using the Chorkor oven	
Figure 9 Preferred fish smoking oven by the respondents	
Figure 10 Whether or not the processing needs of respondents were met	
Figure 11 Whether or not respondents are likely to purchase more Ahotor oven	
Figure 12 Whether or not respondents will switch to Ahotor oven	
Figure 13 Payment plan respondents prefer for the purchasing of the Ahotor oven	
Figure 14 Means of payment	13
Figure 15 Whether respondents would or would not like to work with the construction	
Figure 16 Monitoring at Elmina (Left) and Monitoring at Axim (Right)	
Figure 17 Monitoring atTakoradi (Left) and Fish processor explaining her view on the	
(Right)	20
Figure 18 Monitoring at CEWEFIA demonstration site	20
LIST OF TABLES	
Table 1 General observations on oven quality by survey team	14

#### **ACKNOWLEDGEMENTS**

The SNV team is very grateful for the support of partners in carrying out this survey. We wish to appreciate the post-harvest focal persons for CEWEFIA, DAA and DQF for their support in mobilizing the hosts and assistance in collecting the data. We also appreciate the CEO's support in releasing their staff to support this evaluation process. Also we are very grateful for the cooperation of the stove hosts and their frank and open discussions on the Ahotor oven performance.

#### **EXECUTIVE SUMMARY**

Fish smoking in Ghana is traditionally carried out by women in coastal towns and villages, along river banks and on the shores of Lake Volta. In most fishing communities, in fact, the main economic activity of women is fish processing.

Traditional ovens were used to smoke fish in the olden days. Until the end of the 1960s, the ovens most used for smoking fish in Ghana, were cylindrical or rectangular and made of mud and metal. Using these ovens had considerable disadvantages such as low capacity, inefficient fuel usage, poor quality smoked fish and some associated health hazards to the fish processors.

In view of the constraints and disadvantages associated with these earlier ovens, an improved traditional fish smoking oven, the Chorkor, was developed and introduced in 1969 by the Food and Agriculture Organization of the United Nations (FAO) and the Food Research Institute of the Council of Scientific and Industrial Research (CSIR) in Ghana (FAO, 1997). Decades later, another improved oven, Morrison oven was designed. The fish smoking oven was first piloted and used at New Takoradi in the Western Region with the support of Daasgift Quality Foundation and CHF International, in 2008. The Morrison oven is 40% fuel wood efficient than the Chorkor oven, and produces less smoke, thus protects the women from smoke related diseases.

In August and September, 2016, an improved fish smoking oven, the Ahotor oven was developed by a team of local and international consultants with guidance from SNV, CSIR-Food Research Institute and the Fisheries Commission, and with testing support from the Ghana Standards Authority and the CSIR-Institute of Industrial Research. The Ahotor oven is 32% more fuel efficient than the Chorkor oven and emits cleaner smoke in far less quantities as compared to the Chorkor oven. The most important value of the Ahotor oven is the highly reduced PAH deposits on smoked fish.

As part of SNV, SFMP, it is imperative to monitor and evaluate the performance of the Ahotor oven and beneficiary satisfaction with the use of the oven. A sample size of 30 fish processors out of 33 hosts who were supported with the Ahotor oven were selected for the survey across eight communities; namely Elmina, Apam, Winneba, Mumford, Moree in the Central Region, Anlo Beach, Takoradi and Sekondi in the Western Region. All respondents in exception of 1, were females. Of the 30 Ahotor ovens, 4 ovens were installed at Apam, 6 at Winneba, 2 at Axim, 1 at Takoradi, 1 at Sekondi, 4 at Mumford, 7 at Elmina and 5 at Moree.

The survey showed that 71.9% of the respondents had a Chorkor oven whiles 28% had Ahotor oven. The respondents expressed their interest in acquiring the Ahotor oven (single, double and triple ovens) because it gives good fish outlook, it is energy efficient and thus more money is saved on fuelwood, smoke emission is reduced and burns and other accidents are also reduced. However, some challenges were encountered by the respondents concerning the Ahotor oven. These are: the fat collector cuts easily because of the sharp edges and it slows down cooking because it reduces heat rising to the top trays, the wood entrance at the base is too small, the opening on the hood allows easy access to the fish by rodents, dogs and cats. The respondents suggested that appropriate corrections of the defective parts should be done.

Some financial institutions respondents prefer to make their payment through are Opportunity International, Nzemaman Susu Company, Ahantaman Rural Bank, GN Bank, ASA Savings and Loans, Women's World Bank, GT Bank and Royal Bank.

#### 1.0 BACKGROUND

Fish is an important source of food and income to many people in the developing world. Various traditional methods are employed to preserve and process fish for consumption and storage. These include smoking, drying, salting, frying and fermenting. In Ghana, smoking is the most widely practiced method. In general, fish is made up of 70 – 84 percent water, 15–24 percent protein, 0.1–22 percent fat and 1–2 percent minerals. The high moisture content of fish renders it extremely perishable. It has been estimated that in the high ambient temperatures of the tropics, fish spoils within 12–20 hours of being caught, depending on species and size.

Fish smoking in Ghana is traditionally carried out by women in coastal towns and villages, along river banks and on the shores of Lake Volta. In most fishing communities, in fact, the main economic activity of women is fish processing.

In the early 1950s, awareness of the limitations of traditional ovens had stimulated the development work on new improved smoking ovens, such as the Adjetey, Altona, Ivory Coast and Nyegesi models. For various reasons, however, none of them were accepted when introduced in Ghana. Until the end of the 1960s, the ovens most used for smoking fish in Ghana, were cylindrical or rectangular and made of mud and metal. Using these ovens had considerable disadvantages. The ovens had a low capacity, were inefficient in fuel usage and could not cope with the large volumes of fresh fish landed during bumper fish seasons. This contributed to high post-harvest losses and, since the fish season coincided with the rainy season, the fish could not be sun-dried. Because the traditional ovens were inefficient, more firewood than necessary was used for the smoking process, which contributed to forest depletion. The health of women fish smokers was at risk, because the smoke enters their eyes and lungs, they burned their fingers and they were exposed to direct heat. The fish smoking procedure was very laborious and poor quality smoked fish was produced.

In the light of lessons learned from the constraints and disadvantages associated with these earlier ovens, an improved traditional fish smoking oven, the Chorkor oven, was developed and introduced in 1969 by the Food and Agriculture Organization of the United Nations (FAO) and the Food Research Institute of the Council of Scientific and Industrial Research (CSIR) in Ghana (FAO, 1997). Decades later, another improved oven, Morrison oven was designed. The fish smoking oven was first piloted and used at New Takoradi in the Western Region with the support of Daasgift Quality Foundation and CHF International, in 2008. This improved oven reduces fuel wood use and produces less smoke, thus protects the women from smoke related diseases. The oven is reported to be 40% more fuel wood energy efficient than the Chorkor oven. The fish smoking sector in Ghana is highly dependent on fuelwood as source of energy, and in a 2014 study, SNV found that there were over 120,000 fish smoking ovens in near-constant use along Ghana's coastline and the Volta Lake basin. Contributing to this high rate of deforestation is the widespread use of inefficient fish smoking technologies, with the most popular being the Chorkor oven. However, using this technology, women work under often strenuous conditions (exposure to heat and smoke) and for marginal incomes. The World Health Organization estimates that harmful cook stove smoke is the fifth leading cause of death in developing countries.

SNV Ghana under the SFMP is committed to combating deforestation, enhancing the viability of agro-processing businesses in Ghana and improving the working environment for women entrepreneurs through the introduction of energy efficient and clean cooking technologies. Improved ovens have the potential to significantly reduce fuelwood consumption and excessive exposure to heat and smoke (which can cause cancer as result of PAHs). Under EU food standards, the level of PAH4 in smoked food products should not

exceed 12  $\mu$ g/kg and for benzo[a]pyrene (BaP) 2  $\mu$ /kg. Recent SFMP analyses have shown that smoked fish in Ghana contains PAH levels that are well above those recommended for human health (by the EU), with the Chorkor oven about 25 times higher than the EU standard depending on the indicator used.

In view of this an improved fish smoking oven, the Ahotor oven has been developed by a team of local and international consultants with guidance from SNV, CSIR-Food Research Institute and the Fisheries Commission, and with testing support from the Ghana Standards Authority and the CSIR-Institute of Industrial Research. The Ahotor oven is 32% more fuel efficient than the Chorkor oven and emits cleaner smoke in far less quantities as compared to the Chorkor oven. More so, the PAH level of the Ahotor oven is 59  $\mu$ g/kg compared to the Chorkor at 298  $\mu$ g/kg, thus making the Ahotor oven healthier than the Chorkor oven. It is easy to use and user friendly and produces high quality smoked fish. The oven emits far less smoke which is cleaner and does not pose any health threat to the oven users.

To ensure that the beneficiaries are satisfied with the oven, an evaluation survey was carried out in eight communities between the 16<sup>th</sup> and 201th of January, 2017, on the oven performance and the beneficiaries' level of satisfaction with the oven. This report presents detailed information on the evaluation survey.

#### 1.1 Objectives

The evaluation survey was aimed at:

- Assessing the satisfaction of the oven users and
- Assessing the performance of the Ahotor oven

#### 1.2 Brief

SNV in August and September 2016 constructed 12 demonstrations, Ahotor ovens and an additional 20 Ahotor ovens for under-privileged women who cannot afford the ovens; 1 stove was also purchased. These ovens were constructed in Elmina, Apam, Winneba, Mumford, Moree in the Central Region, Anlo Beach, Takoradi and Sekondi in the Western Region.

SNV in January 2017 conducted an evaluation of the performance of the oven and beneficiary satisfaction with the use of the oven. 30 Ahotor oven hosts were interviewed during the process. The additional 2 stoves were stationed at the Cewefia processing shed as demonstration units. A questionnaire was used for the interview.

The outcome of this assessment will be the baseline information for carrying out the necessary technology development interventions needed to make the Ahotor oven more user friendly.

#### 2.0 METHODOLOGY

For the beneficiary satisfaction survey, a sample size of 30 beneficiaries out of the 33 population size were interviewed in Apam, Winneba, Axim, Elmina, Takoradi, Mumford, Sekondi and Moree.

Standard questionnaires and personal observations were used to collect the needed data for the survey. Analysis for various aspects of the survey is represented in the following sections of this report.

#### 2.1 Limitations

Even though all the 30 people of the sample population size were interviewed, the results still have limited representation because only 40.7% of respondents had used the oven between the period of 3-5 months, 22.6% had used it between less than a month and two months and

36.4% had not yet used the oven. This may affect respondents' judgments and therefore the quality of data.

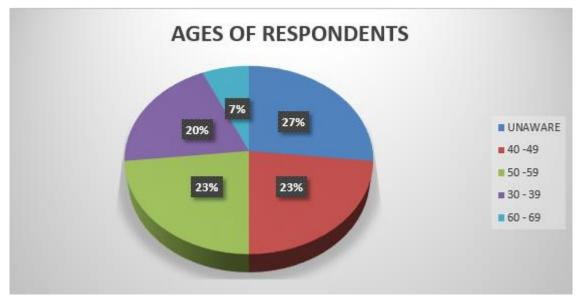
Due to minimum use period of the oven some respondents could not answer properly some questions that needed specifics, which may also affect data quality.

#### 3.0 RESULTS AND DISCUSSION

#### 3.1 Oven Use

#### 3.1.1 Understanding the target group

Women are the main users of fish smoking ovens and as such 97% (29) of the respondents were females and 3% (1) was a male. The sample size for the survey was 30.



**Figure 1 Ages of Respondents** 

A majority (27%) of the beneficiaries were unable to report their specific ages. 23% were within the age range of 40-49, whiles another 23% were within the age range of 50-59. 20% were within the age range of 30-39 whiles the least respondents (7%) were within the age range of 60-69.

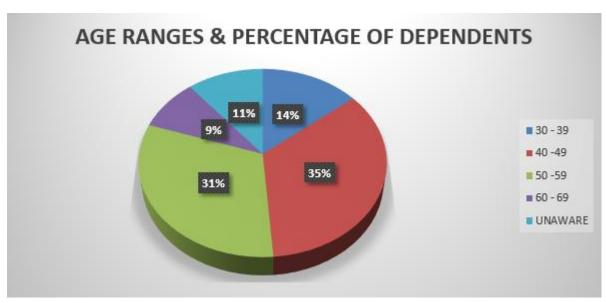


Figure 2 Age ranges and percentage of dependents

The age range of 40-49 had the highest number (54) of dependents, making 35% of the total number of 156. This was followed by the age range of 50-59 which had 49 dependents, forming 31%. The age range of 30-39 had 22 dependents making 14%, whiles beneficiaries who were unaware of their ages had a total of 17 dependents, forming 11%. The age range of 60-69 had the least number (14) of dependents, making 9% of the total number of dependents. This shows that beneficiaries in the middle age group supports more people than the older age group.

#### 3.1.2 Stove type and uses

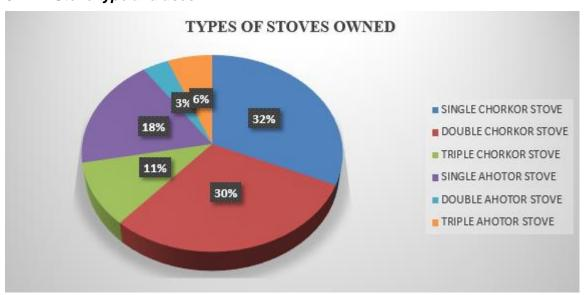


Figure 3 Percentages of the various types of ovens owned by the respondents

Ahotor and Chorkor ovens were the key ovens studied during the survey. Out of the total of 114 ovens owned by the respondents, 36 of them were single unit Chorkor ovens, representing 32%, whiles 34 of them were double unit Chorkor ovens, representing 30% and 12 triple Chorkor ovens representing 11%. Single, double and triple Ahotor ovens were owned by 18%, 3% and 6% of the respondents respectively. Also, 5 of the respondents had only the Ahotor ovens (3 out of the 5 had not used the oven yet whereas the other 2 have used it within a month of our visit. 1 of the 2 purchased the oven herself). The other 25 respondents have both the Chorkor and Ahotor ovens.

Twenty respondents obtained the oven within the context of vulnerable household category, this represents 52.4% of the sample size, making the majority. Nine respondents obtained the oven by demonstration and this represents 38.1%. One respondent purchased the oven, and another was using a CEWEFIA demonstration unit, representing 4.7% each of the sample size as shown in figure 4.

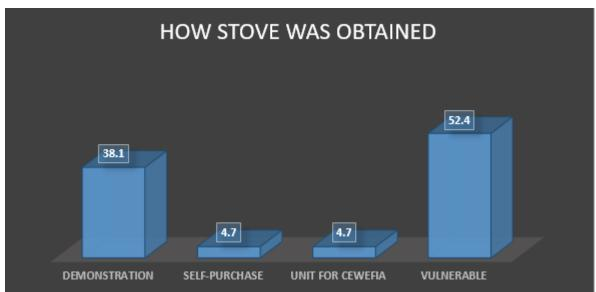


Figure 4 How oven was obtained by the beneficiaries

27% of the sample size could not recollect how long they had been using the Ahotor oven they obtained, likewise beneficiaries who have not used the oven yet. 13% have used the oven for four months, whiles 10% had used it for two and three months. Only 7% of the beneficiaries had used the oven for five months and this represents the highest number of months the oven had been used in the study area. 3% used the oven for a month and less than a month.

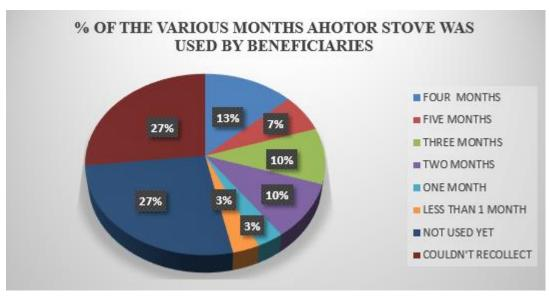


Figure 5 Percentage of the period of use of the Ahotor oven.

Eleven of the respondents did not state how often they used the Ahotor oven for smoking fish. Eight of them used it 6 days per week followed by 5 respondents who used it two days in a week. Two respondents used it 3 days per week whiles one respondent each used it once and four days per week. The frequency of stove use depends on fish availability, especially for processors who depend on fish from the sea. All the same, most of the processors engaged substitute their fish supply from the cold store.

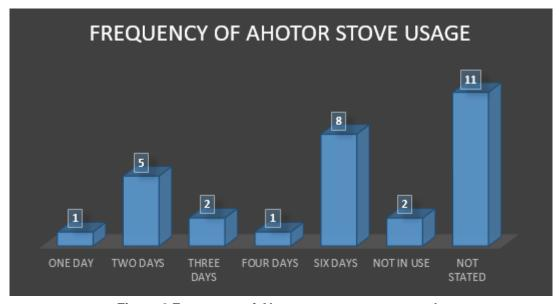


Figure 6 Frequency of Ahotor oven usage per week.

Twelve respondents out of the 30 have used the Chorkor oven for 10 years. This represented 40%. Eleven respondents did not state their duration of usage and this make up 37% of the total number of respondents. Four respondents have been using the Chorkor oven for over 10 years, making 3%, whiles one respondent each have used the oven for 7, 4 and 3 years as represented in Figure 7.

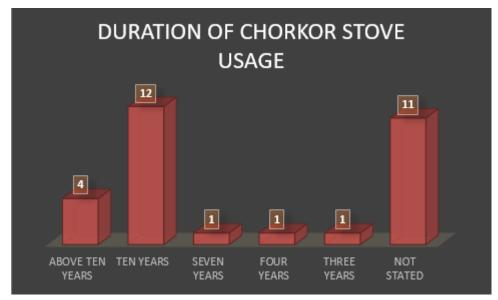


Figure 7 Duration of Chorkor oven usage by respondents

Figure 8 presents information on respondents still using the Chorkor. 64% of the respondents were still using the Chorkor oven for smoking fish. 33% gave no response as to whether they were still using the Chorkor oven. 3% had stopped using the Chorkor oven for smoking fish. Most of the Ahotor ovens provided were single unit ovens especially in Elmina and Moree, thus the capacity for smoking fish was not enough, therefore the need to continue working with the Chorkor ovens. Others explained that processing fish on the Ahotor is slow as compared to the Chorkor; which was discussed at length. The team noticed that, the users needed to be trained better on how to use the oven and secondly there was a need to improve the design of the fat collector in order to improve heat distribution and transfer to the fish; in order to facilitate a faster cooking session. Some respondents said the Chorkor oven works better for hard smoking sessions.

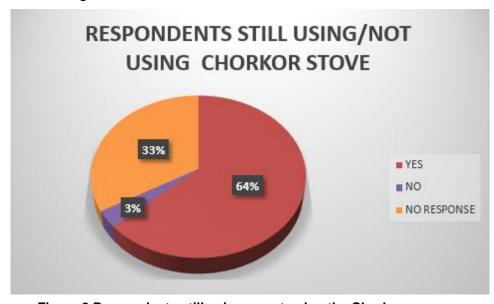


Figure 8 Respondents still using or not using the Chorkor oven

Thirteen respondents preferred Ahotor oven over the Chorkor oven for smoking fish. This number represents 43.3% of the sample size. The respondents explained that the Ahotor oven emits less smoke making the working environment accessible and safe, thus there is a reduction in eye irritation and respiratory diseases. They use less amount of fuel as compared to the Chorkor and therefore save money on fuelwood. There is minimal exposure to heat, thus a low incidence of burns and accidents. The smoked fish from Ahotor has a better and more attractive appearance (golden brown).

However, 47% of the respondents had some challenges with the use of the Ahotor oven. They expressed difficulty in removing and fixing the fat collector. They also explained that the fish in the middle does not cook well and this was related to the design of the fat collector. Also, the heat does not rise very high to smoke the fish on the top trays.

Seven respondents, which represents 23.3%, preferred the Chorkor oven to the Ahotor oven. Their reasons are; the Chorkor oven smokes fish faster and also smokes large quantities (15 trays) of fish at the same time. The prescribed number of trays for the Ahotor is 10 trays at a time, to allow for even and faster cooking of fish. Ten respondents representing 33.3% gave no response. Figure 9 shows the preferred fish smoking oven by the respondents.

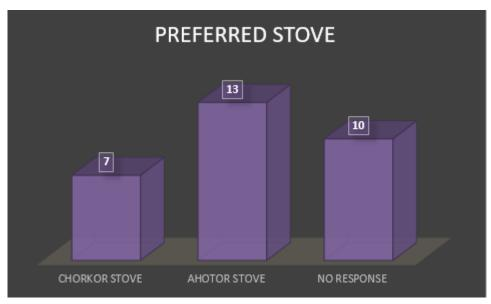


Figure 9 Preferred fish smoking oven by the respondents

The respondents expressed their opinions about the different components of the Ahotor oven. The combustion chamber had no issues. Some of them confirmed that the combustion chamber conserves heat so protects the user from excessive heat. According to some respondents, the wood entrance of the base was too small and a bit high. The fat collector cuts at users easily and also reduces the amount of heat that rises to the top trays. A need for an opening in the middle of the fat collector was suggested. The opening on the hood allows easy access to the fish by rodents, dogs, cats and goat. Respondents requested for an improvement in the hood so as to prevent invasion by these organisms.

#### 3.2 Resource Efficiency

A total of 40% of the respondents have realized some improvements in their resource use. They save time as smoking with Ahotor is faster and they make savings on fuelwood use,

thus reduced production cost. The less smoky environment makes it easy for processors to carry out other cooking needs alongside the smoking session, thus more savings on time. The improved outlook of fish also increases their profit levels.

The average daily work capacity of respondents is, smoking between 4 and 20 pans of fish at daily depending on the fishing season. And type of fish determines the smoking option; either soft or hard smoking. Mostly the small pelagic are hard smoked whiles the large fish such as Tuna are soft smoked. At least 3 bundles of fuelwood are used to smoke one pan of fish, which usually fills up three smoking trays.

Respondents use between forty minutes to 3 hours for the soft smoking cycle and 5 to 8 hours for hard smoking, when using the Chorkor oven. For smoking on the Ahotor, respondents use 1 hour to 3hours for soft smoking depending on fish type and size, whiles 5 to 8 hours is required for hard smoking using the Ahotor oven. In carrying out a normal day's smoking activity using both Chorkor and Ahotor ovens; fish, fuelwood, transport and labor were the key inputs the respondents stated.

Other expenditure made from net to plate for smoking fish on the Chorkor oven includes

- Transport of fish to the market and it ranges between GHC15 to GHC150 (depending on distance to market and quantity of load).
- Average cost of packaging fish for the market is GHC25.00, which covers, cost of paper, ropelike sack, stick for tying sack and paint and brush for marking baskets. This depends on the quantity of fish.
- Market tolls range between GHC1.00 to GHC5.00 depending on the quantity of fish and the market center.
- Other expenditure such as land and security depended upon the community in which the fish was being smoked.

#### 3.3 Beneficiary Satisfaction

57% of the beneficiary had their processing needs met by the Ahotor oven whiles only 3% declined. There was no response from 40% of the respondents. The characteristics of the oven that the respondents were most satisfied with which informed their readiness and willingness to recommend the oven to others were:

- Less smoke emission; hence less eye irritation and respiratory diseases
- Less fuelwood consumption; saving more money on fuelwood
- Gives attractive outlook to fish
- Reduction in burns and accidents
- The hood makes it nice, the fire entrance and the trays look good
- It is a clean oven.

The respondent whose fish processing needs were not met explained that the Ahotor oven does not smoke a lot of fish at the same time, and that she would not recommend the oven to others based on this limitation. Figure 10 expresses this information.

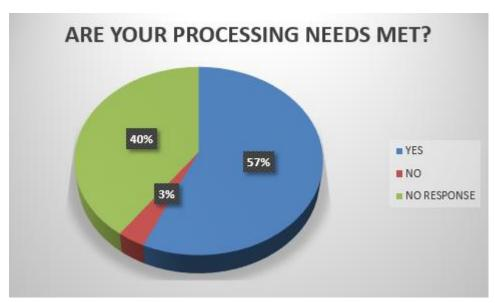


Figure 10 Whether or not the processing needs of respondents were met

Based on the experience with the oven, 53% of the respondents were willing to purchase more whiles 7% were not. 40% of the respondents did not give any answer. Figure 10 shows whether or not the respondents' processing needs were met.



Figure 11 Whether or not respondents are likely to purchase more Ahotor oven

The survey expressed that, 30% (which is 9) of the respondents said they will like to replace their traditional ovens with the improved oven, 13% (4 respondents) said they would like to use both together, 7% (two respondents) have no oven of their own, 3% (one respondent) have no money whiles 37% (11 respondents) gave no response. Figure 12 shows the percentage of respondents who would like to replace, support or use both ovens together.

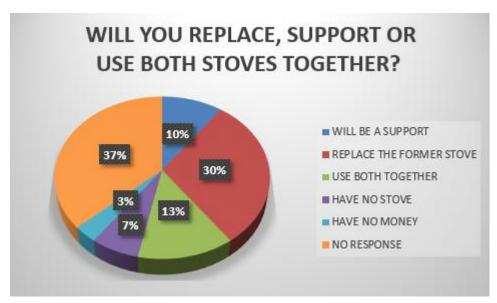


Figure 12 Whether or not respondents will switch to Ahotor oven

Generally, respondents were interested in the Ahotor oven because of less smoke emissions and the savings on wood but had concerns about the capacity of the Ahotor oven and the fact that smoking took a longer time as compared to the Chorkor. Thus most of the respondents preferred to use the Chorkor oven alongside the Ahotor to cater for capacity issues. The respondents proposed that more improvement work should be carried out on the Ahotor oven to cater for their concerns.

#### 3.4 Financing

The realistic oven price for the Ahotor ovens given by the respondents were GHC 100 to GHC 700 for the single unit Ahotor oven, while GHC850 to GHC1500 was given for the double unit Ahotor oven. GHC200 was given as the realistic price for the retrofit.

37% of the respondents prefer loan from a Finance Institution, 10% prefer personal cash and 53% did not give any response as to the payment plan they prefer for the purchasing of the oven.

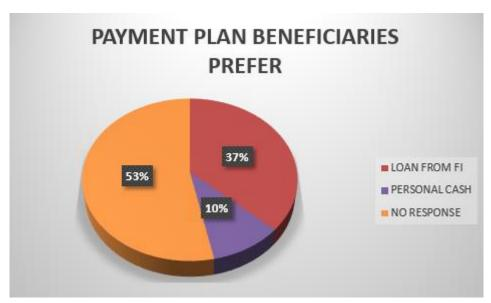


Figure 13 Payment plan respondents prefer for the purchasing of the Ahotor oven

Eleven (making 37%) respondents said they will like to make their payment through a Finance Institution. The Finance Institutions the respondents prefer are GN Bank, ASA Initiative, Know Thyself, Opportunity International, Nzemama Susu Company, Ahantaman Rural Bank, Women's World Bank, GT bank, Group dues, ASA Savings and Loans and Royal Bank. One respondent did not want to make her payment through a Finance Institution whiles 18 (representing 60%) respondents gave no response as represented in Figure 14.

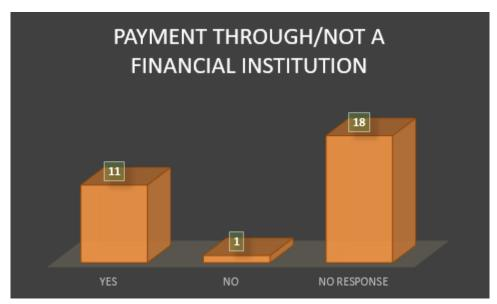


Figure 14 Means of payment

#### 3.5 Satisfactory Construction Process

13 respondents (representing 43% of the respondents) would always like to work with the team that constructed the oven because they finished the construction in time whiles one

respondent (representing 3%) would not like to work with the Cook Clean staff because of delayed construction. There was no response from the majority of 16 respondents making 54% as shown in Figure 15.

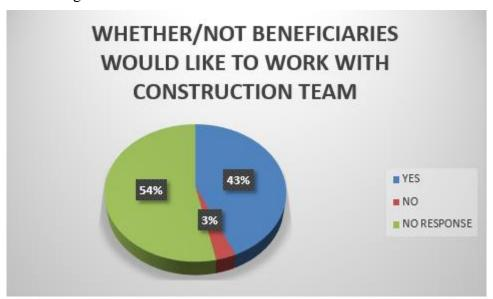


Figure 15 Whether respondents would or would not like to work with the construction team

## 4.0 GENERAL OBSERVATIONS ON OVEN QUALITY BY SURVEY TEAM

Table 1 General observations on oven quality by survey team

Trays	<ul> <li>Some processors prefer the round netted trays</li> <li>Some handles are heavy, causing drudgery</li> <li>Some nets break easily because of proximity to the sea</li> <li>Some of the nets are too small in size.</li> <li>Should be double instead of single</li> </ul>
Combustion chamber	<ul> <li>Conserves heat</li> <li>The heat produced is not able to rise high through the trays</li> <li>The ire place entrance area should be increased</li> </ul>
Base	<ul> <li>The base heat up but does not burn</li> <li>The base is quite higher than normal; it should be reduced</li> </ul>
Fat Collector	<ul> <li>Does not disperse heat evenly</li> <li>The round cut out plates are sharp and can cut the user</li> <li>Some have difficulty in removing the fat collector</li> <li>It slows down the cooking</li> <li>There is a need for an opening in the middle</li> </ul>
Combustion grate	<ul> <li>Easy to use</li> <li>Some need to learn how to use it effectively</li> <li>3 users did not have the grate. This was supplied by the team</li> </ul>
Hood	<ul> <li>The opening should be netted to prevent pest infestation</li> <li>The hood protects the fish from infestation</li> </ul>

#### 4.1 General Observation on Entire Evaluation Process by Survey Team

- About 36% of the stove hosts have not used the Ahotor oven before, especially in Moree, main reason being lack of capital to purchase fish and some received their stove components late. Two women were nursing their babies.
- All the women interviewed in exception of two processors still use their Chorkor ovens because the Ahotor oven capacity is low and it delays in smoking fish.
- Some of the women were using the Ahotor oven to smoke fish for their home needs and not for the market, because it gives them healthy fish.
- Most of the women also explained that they will use the Ahotor oven as a support to the Chorkor, because of capacity issues.
- The women also mix the smoke fish from Chorkor with that from the Ahotor, thus there is no clear information on smoked fish consumer preference. There is therefore a need for a research in this direction.
- The respondents have strong desire for the Ahotor oven and are ready to change entirely from Chorkor oven to Ahotor oven if their concerns will be worked on.
- Some respondents think that the Ahotor oven is for small scale processors because the large processors' demand was not met by the oven's capacity and performance.

#### 4.1.1 Advantages of Ahotor oven as expressed by Respondents

- It saves fuel, most processors use about a third of what they use for Chorkor
- Smoke emission is drastically low
- The fish outlook is attractive
- Less problems with eye irritations
- It is user friendly
- Reduces production cost
- Less burns and accidents
- The taste of the fish is remarkable
- There is no need to turn the fish, it cooks wholly
- It is a clean oven
- Products from Ahotor oven has a potential market
- Smoked fish is not smoky
- Low heat emitted to the immediate environment
- It dries the fish better than the Chorkor
- Time saving, smokes fast, when you pre heat the stove

#### **4.1.2** Issues

- The Ahotor takes longer time to smoke fish than the Chorkor if not preheated
- Capacity is currently low, because it's a single unit
- The fish in the middle does not cook well and needs to be redistributed to cook
- The stove needs to be pre heated in order for fish to cook in time
- Smoking all 10 trays at a time slows down the cooking, thus they reduce the quantities
- Where the fat collector is not cleaned before being used again, it produces smoke and foul odor.

## 5.0 DATABASE OF AHOTOR OVENS CONSTRUCTED TILL DATE

Region	District	Community	Unit	Number of Stoves	Name of Beneficiary	Date of Construction	Cost of Stove GHC	% Subsidy	Latitude	Longitude	Accura cy (m)	Elevati on (m)
Volta	Keta		Single	1	Faustina Ami Gavor	3/3/2017	1,220	100%				
Volta	Keta	Adina	Single	1	Mama Senyeabor	27/03/2017	1,220	100%	N 06.02545	E 001.04539	6	6.2
Volta	Keta		Single	1	Cecilia Amedey	25/02/2017	1,220	100%	N 05.46353	E 000.47909	4.7	11.9
Volta	Ketu	Aflao	Single	1	Axoeta Azadzi	17/03/2017	1,220	100%	N 06.06563	E 001.11425	5.2	6.3
Central	KEEA	Elmina Bantoma	Single	1	Adwoah Mansa		1,220	100%	N 05.08186	W 001.36288	5.4	8.3
Central	KEEA	Moree Alata	Single	1	Ama Bentuma		1,220	100%	N 05.13248	W 001.20192	4	22.2
Central	KEEA	Moree Esrem	Single	1	Araba Kyere		1,220	100%	N 05.13163	W 001.20695	4.4	37.1
Central	KEEA	Moree Alata	Single	1	Aba Mansah	2/9/2016	1,220	100%	N 05.13169	W 001.20073	3.5	14.3
Central	KEEA	Moree Alata	Single	1	Ama Kumma	6/9/2016	1,220	100%	N 05.13270	W 001.19903	3.3	17.1
Central	KEEA	Moree Tammsaase	Single	1	Akua Mansah		1,200	100%	N 05.12903	W 001.19947	3.9	15.3
Central	Effutu Municipal	Winneba- Osakam	Single	1	Afua Laterle		1220	100%	N 05.34390	W 000.61814	5.3	13.6
Central	Effutu Municipal	Winneba- Oyibi Road	Single	1	Regina Amamu		1220	100%	N 05.34200	W 000.61845	6	13.8
Central	Effutu Municipal	Winneba- Osakam	Single	1	Esi Nkeeba		1220	100%	N 05.34498	W 000.61835	5.8	16.2

Central	Effutu	Winneba-	Single	1		1220	100%	N	W	4	11.6
	Municipal	Woarabeba						05.36021	000.58247		
Central	Gomoa	Apam	Single	1	Grace Bondzi	1220	100%	N	W	4.9	11.5
	West							05.28692	000.72871		
Central	Effutu	Winneba-	Single	1	Esi Kum	1220	100%	N	W	4.8	13.8
	Municipal	Oyibi Road						05.20513	000.37146		
Central	KEEA	Elmina	Single	1	Peace Gavor	1220	100%	N	W	5.1	13.1
		Bantoma						05.07959	001.36383		
Central	KEEA	Elmina Nyaae	Single	1	Hannah	1220	100%	N	W	6.6	19
					Kalangi			05.05684	001.19983		
Central	KEEA	Elmina	Single	1	Grace Ahor	1220	100%	N	W	5	10
		Gyawurado						05.08094	001.35592		
Central	Gomoa	Apam Paado	Double	1	Rebecca	2330	100%	N	W	5	28.1
	West				Arthur			05.28509	000.73061		
Central	Gomoa	Mamford	Single	1	Mary	1220	100%	N	W		
	West	Mpoanokwan			Mawuko			05.26150	000.75671		
Central	KEEA	Elmina Ayisa	Double	1	Esi Nua	2330	100%				
Central	KEEA	Elmina	Single	1	Juliana	1220	100%	N	W	5.8	17.4
		Nyiaye			Kudanu			05.09419	001.33412		
Central	KEEA	Elmina	Double	1	Maame	2330	100%	N	W	5.6	12
		(Demo Site)			Tawiah			05.08157	001.38358		
Central	Gomoa	Apam	Single	1	Esi Amason	1220	100%	N	W	5.4	27.4
	West							05.28155	000.73057		
Central	Gomoa	Mamford	Single	1	Ama	1220	100%	N	W	3.1	15.7
	West	Mpoanokwan			Mensimah			05.26240	000.75738		
Central	Gomoa	Mamford	Single	1	Agnes	1220	100%	N	W	4.8	12.1
	West	Mpoanokwan			Sheburah			05.26198	000.75740		
Central	Gomoa	Mamford	Single	1	Araba	1200	100%	N	W	5.3	11.5
	West	Mpoanokwan			Adadzwa			05.26194	000.75740		
Western	Sekondi	Afua Tawiah	Single	1	Victoria	1200	100%	N	W	5.9	7.2
		Village						04.56323	001.42523		

Western	Takoradi	Apremdo	Double	1	Agartha	2330	30%	N	W	5	6
					Cudjoe			04.54211	001.48520		
Western	Nzima East	Axim	Single	1	Anna Donkor	1220	100%	N	W	6.4	9.2
	Municipality	Akyenem						04.52701	002.14791		
Western	Nzima East	Axim	Single	1	Eunice	1220	100%	N	W	5.2	22.3
	Municipality	Apeosika			Eshun			04.51511	002.14408		
Central	Effutu	Winneba	Double	1	Hannah	2330	100%	N	W	4.9	28.1
	Municipal	Langasta			Mpae			05.33469	000.62393		
Volta	Keta				Kwashiewor		100%	N	W	4.4	8.8
					Ametapee			05.54039	000.59520		
Ashanti	Asante	Konongo	Double	1	Kofi Oti	2330	30%	N	W	6	223.4
	Akyem				Acheampong			06.36909	001.12648		
	Central										
	Muni.										
Ashanti	Ejisu-	Asomdwe	Double	2	Lila Prempeh	4660	30%	N	W	4.5	280.8
	Juabeng	Krom						06.77396	001.43683		
	Municipality										
Central	Gomoa	Apam	Double	1	Peter Edzie	2330	100%	N	W	4.3	18.8
	West	Amamudo						05.28602	000.72935		

#### 6.0 CONCLUSION

Despite the fact that modern methods of fish preservation, such as freezing and refrigeration, are available to some extent, the demand still persists in Ghana for the traditional flavor, longer shelf life, taste and color obtained by smoking.

The respondents were happy with the improved oven and actually gave some ideas on the areas they expect further improvements to meet. They complained that the fat collector cuts easily at them because of the sharp edges and it slows down cooking because it reduces heat rising to the top trays. They suggested an opening in the middle of the fat collector to increase heat getting to the top trays. For the base, a bigger wood entrance was suggested since it is too small. The opening on the hood allows easy access to the fish by rodents, dogs, cats and goats and this has to be netted.

The need for a consumer preference research to be carried out became a necessity as the women wanted to be sure they could make much profit on their fish.

#### 7.0 RECOMMENDATIONS

- Beneficiaries need to be trained and coached on how to use and maintain the Ahotor oven
- Apart from training, there is a need for continuous coaching and monitoring to ensure that the support provided to the beneficiaries achieves its objective.
- There is a need to explore other financing opportunities and also build a savings culture in the respondents.
- There is the need for training in healthy fish processing and improved fish storage techniques.

#### REFERENCES

Kwarteng, E. (2016). Energy Efficiency Assessment of the Ahotor oven, Stove Testing Report, funded by SFMP, SNV Library

Samey, B. (2014). Stove Enumeration Survey for the Coastal Communities and Volta Lake Basin in Ghana, SNV Energy Library

Samey, B., Kwarteng, E. (2017). Ahotor oven brief, SNV Library

## **APPENDIX A: PHOTO GALLERY FOR STOVE EVALUATION**



Figure 16 Monitoring at Elmina (Left) and Monitoring at Axim (Right)



Figure 17 Monitoring atTakoradi (Left) and Fish processor explaining her view on the oven (Right)



Figure 18 Monitoring at CEWEFIA demonstration site

## **APPENDIX B: EVALUATION TOOL**

#### PERFORMANCE EVALUATION SURVEY- (AHOTOR OVEN)

## QUESTIONNAIRE FOR FISH PROCESSORS (STOVE USERS)

Date of Interview		
Community &		
Actual location		
District:		Region:
<b>GPS Coordinates</b>	Longitude:	Latitude:
for the stove		
location	Accuracy:	Elevation:
Name of Beneficiary		
<b>Telephone Number</b>		
Age:		No of dependents:

## **Section A: Stove Usage**

A1	How many fish smoking stoves do you	Chorkor:	Ahotor:
own?	own?	Single Unit [ ]	Single Unit [ ]
		Double Unit [ ]	Double Unit [ ]
A2	How long have you been using the Ahotor	Six months [ ]	Two months [ ]
	oven?	Five months [ ]	One month [ ]
		Four months [ ]	less than a month [ ]
		Three months [ ]	Not used it yet [ ]
A3	How long have you been using the Chorkor	Six months [ ]	Two months [ ]
	oven?	Five months [ ]	One month [ ]
		Four months [ ]	less than a month [ ]
		Three months [ ]	Not used it yet [ ]
A4	Are you still using the Chorkor oven?		
		No [ ]	

		Why
A5	Which Oven will you prefer?	Chorkor oven [ ]
		Why?
		Ahotor oven [ ]
		Why?
		None of the above [ ]
		Why?
1.6	W 0 1 41 41 4 9	
A6	How often do you use the Ahotor?	7 days a week [ ] 3 days a week [ ]
		6 days a week [ ] twice a week [ ]
		5 days a week [ ] once a week [ ]
		4 days a week [ ] don't use it [ ]
A7	Do you have any challenges with the use of	Yes [ ] No [ ]
	the Ahotor oven? If yes, kindly state them.	1.
		2.
		3.
		4.
	List of challenges; for interviewer	Difficult to use [ ]
		Less capacity [ ]
		Needs continuous maintenance [ ]
		Resource (Time & Cost) intensive [ ]
		Other (specify):
A8	Despite any challenges, how beneficial is	Saves fuel [ ] less burns and accidents [ ]
710	the Ahotor oven to you?	Cooks fast [ ] less respiratory diseases [ ]
		Reduced smoke [ ] less eye irritation [ ]
		Saves money [ ] better quality product [ ]
		Clean working environment [ ]
		Other (specify)

A9	Can you give me your opinion about the different components of the stove?	Chimney:  Trays:  Combustion chamber:  Base:  Fat Collector
		Combustion grate  Other (specify):
S	ection B: Beneficiary Satisfaction	
B1	Would you say this stove meets your processing needs?	Yes [ ] No [ ]
B2	If No, what characters would you wish for the stove to have to make it more comfortable for your use / Any possible improvement suggestions?	1. 2. 3.
В3	If Yes, what characters of the stove are you most satisfied with	1. 2. 3.
B4	Will you recommend the stove to others	Yes [ ] Why No [ ] Why:

B5	Based on your experience with the stove, are you likely to purchase more.	Yes [ ] No [ ]
В6	Will you like to replace your traditional	I will replace the former stoves [ ]
	stoves with the improved stove or you will like to use both stoves together.	I will use both together [ ]
	like to use both stoves together.	The improved one will be a support to the traditional stoves [ ]
		The traditional stove will be a support to the improved one
		[ ]
В7	What benefits does the Chorkor oven have	Can take large fish capacity at a time [ ]
	over the Ahotor oven?	It smokes fish faster [ ]
		Easy to work with [ ]
		Other (specify):
	Any other comments?	

## **Section C: Resource Efficiency**

C1	Have you noticed any improvements in your resource use, with the use of the improved stove?	Yes [ ] No[ ]
C2	If yes, what are some of these	Use less firewood [ ]
	improvements	Smoking process is faster [ ]
		Time saving [ ]
		Less smoky environment [ ]
		Increased profit [ ]
		Other (specify):
C3	Define your average daily work capacity	Fish quantity:
	(Smoking cycle). Amount of fish or tray loads per day.	Fish cost:
C4	How much (quantity & cost) firewood	GHC:
	were you using on average, for a smoking cycle on the Chorkor stove?	Quantity:

	For soft smoking and for hard smoking (specify)	
C5	How much (quantity & cost) firewood do	GHC:
	you use on average with the Ahotor oven for a smoking cycle?	Quantity:
	For soft smoking and for hard smoking (specify)	
C6	How much time do you use on average for	Less than 3hrs [ ] 6 - 7hrs [ ]
	a smoking cycle, when using the Chorkor	3 – 4hrs [ ] 7 - 8hrs [ ]
	oven?	4 – 5hrs [ ] 8 - 9hrs [ ]
	For soft smoking and for hard smoking (specify)	5 – 6hrs [ ] Above 9hrs [ ]
C7	How much time do you use on average for	Less than 3hrs [ ] 6 - 7hrs [ ]
	a smoking cycle, when using the Ahotor	3 – 4hrs [ ] 7 - 8hrs [ ]
	oven?	4 – 5hrs [ ] 8 - 9hrs [ ]
	For soft smoking and for hard smoking (specify)	5 – 6hrs [ ] Above 9hrs [ ]
C8	In carrying out a normal day's smoking	Chorkor
	activity, what resources do you need as inputs? State resource, by quantity and by cost.	Resource Quantity Cost
	For interviewer: It could be	
	Fish, firewood, labour, fire lighter, transporting fish to processing site	
		Ahotor
		Resource Quantity Cost

С9	After a normal day's fish smoking activity, how much is the smoked fish worth? Quantity and Cost.	Chorkor Ahotor  Quantity of smoked fish:  Cost of smoked fish:
C10	What other expenditure is made from net to plate for fish smoking?	Chorkor Transportation of fish to market: GHC Cost of packaging fish: GHC Other (Specify):
		Ahotor Transportation of fish to market: GHC Cost of packaging fish: GHC Other (Specify):
C11	What was your average income per week when you were using the Chorkor oven?	Below GHC50 [ ] GHC150 – GHC199 [ ] GHC50 –GHC99 [ ] GHc200 – GHC 249 [ ] GHC100 – GHC149 [ ] GHC250 – GHC300 [ ] Other (specify):
C12	What is your average income per week when you use the Ahotor oven?	Below GHC50 [ ] GHC150 – GHC199 [ ] GHC50 – GHC99 [ ] GHc200 – GHC 249 [ ] GHC100 – GHC149 [ ] GHC250 – GHC300 [ ] Other (specify):

## **Section D: Financing**

D1	What will be a realistic stove price for you?	GHC:
D2	What payment plan will you prefer?	Personal Cash [ ] Loan from FI [ ] Savings with FI [ ]
		Instalment: [ ]

		_
		Other:
D3	Will you want to make your payment	Yes [ ] No [ ]
	through a Finance Institution?	
D4	If yes, which Finance Institution do you	
	prefer?	
D5	Would you propose another financing	
	medium as more preferable to you?	
Se	ection E: Satisfactory Construction Pro	ocess
E1	Would you like to always work with the	Yes [ ]
	team that constructed the stove for you?	No [ ]
		Why
E2	If the answer to E1 is Yes, please explain	
	what you liked about the construction	
	team	
E3	What are the challenges you had with the construction team?	Delayed construction [ ] Poor quality of work [ ]
		Poor interpersonal relations [ ]
		Other:
F3	What characteristics will you propose for	

## General Observation On Stove Quality (Tick Yes $\sqrt{\ }$ / No X)

an ideal construction team?

Specifications	Tick	Specifications	Tick
Stove base is according to standard dimensions and in good condition		Fat collector is in use and in good condition	
Brick combustion chamber is in good condition		Hood is in use and in good condition	
Number of trays up to 20		Combustion grate is in use	
Trays are according to standard dimensions		Trays in good condition	

Specify

## **Personal Observation**

Beneficiary Preference:
Stove quality: